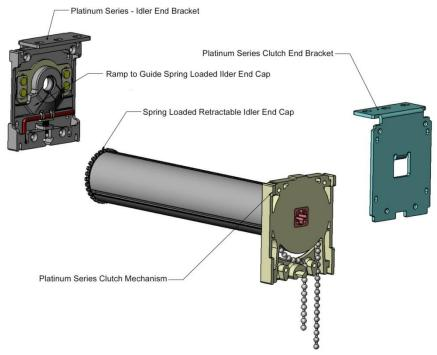
## **Product Cut Sheet: Chain Operated Platinum Series Clutch Mechanism**

The heavy-duty chain operated clutch mechanism allows one to position the roller shade with precise accuracy. The bi-directional clutch never needs adjustment. When the operator stops pulling on the bead chain, the clutch stops automatically, holding the shade in the exact position desired. The Platinum Series Contract clutch mechanism is manufactured from PA6 with glass fiber.

## Features:

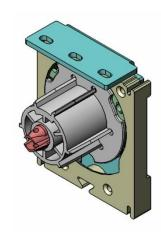
- 1/8" Thick Steel Bracket
- Clutch Fixed to Installation Bracket
- Fascia Valance does not require a notch for the chain to drop through
- #10 Qualified Stainless Steel Bead Chain may be offset
- Ilder End Bracket has a height leveling adjustment
- Idler End Bracket has a ball bearing idler for quiet and ultra smooth rotation
- Ilder End Cap is spring loaded and retractable for simple and easy installation

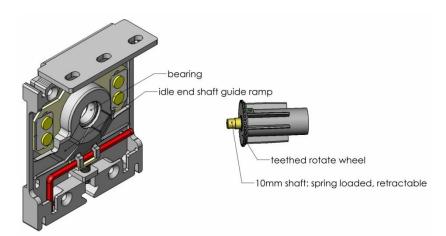
## **Platinum Series Contract Clutch**



## **Diagram of Clutch Bracket**







Mariak Contract 575 W. Manville Street Rancho Dominguez, CA 90220 Ph: (800) 562-7425 Fx: (800) 459-6999 www.mariak.com

